

Scope of Lecture

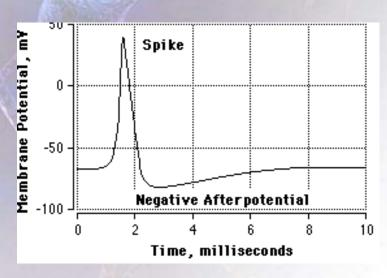
- What is a seizure?
- Treating idiopathic epilepsy
- Introduction to genetics
- Genetics of Idiopathic epilepsy

What is a seizure?

Abnormal brain electrical activity

Sudden episodic transient neurological signs

- Involuntary muscle movements
- Sensory disturbances
- Altered consciousness



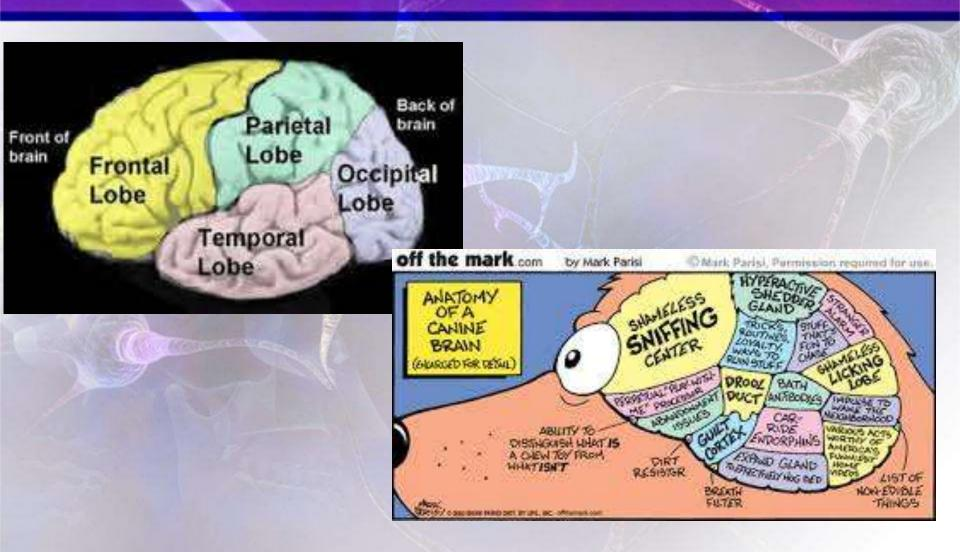
Paroxysmal discharge

What is a seizure?



Generalised tonic clonic seizure

Seizure type depends source



Focal seizure

J Vet Intern Med. 2003 May-Jun;17(3):319-25.

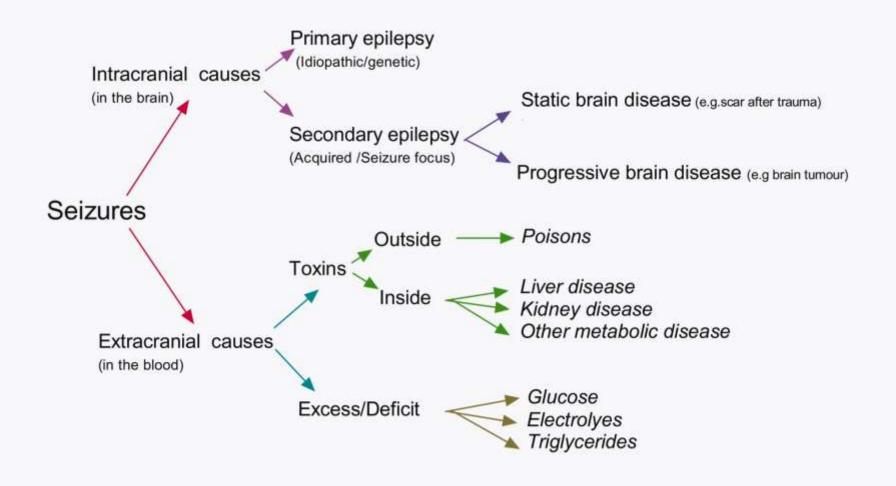
USA study 79% affected Vizsla

- Limb / head tremors
- Staring
- Pupillary dilatation
- Facial twitching
- Lip smacking
- Salivation
- Vomiting
- Without loss of consciousness



May progress to a generalised seizure

Causes of seizures



Idiopathic epilepsy

- Definition
 - unknown cause other than possible hereditary predisposition; not in consequence of some other disease or injury
- Majority genetic (i.e. inherited) in the dog
 - Prevalence 0.62% general canine population first opinion veterinary practice
 - Breed epilepsy prevalence greater than 1-2% suggests inherited tendency

Top epilepsy "breeds" (UK)

(ranking in number registrations KC 2011)

- Labrador retriever (1)
- Border Collie
- German Shepherd (4)

Characteristics of epileptic episodes in UK dog breeds: an epidemiological approach

A. D. Short, A. Dunne, H. Lohi, S. Boulton, S. D. Carter, D. Timofte, W. E. R. Ollier

Veterinary Record (2011) 169, 48

doi: 10.1136/vr.d1901

- Staffordshire Bull Terrier (8)
- Crossbreeds
 - Cavalier King Charles Sp. (6)
 - Cocker Spaniel (2)
 - Springer Spaniel (3)
 - Boxer (11)

- Jack Russell Terrier
- Golden Retriever (5)
- Border Terrier (7)
- Yorkshire Terrier (18)
- Dalmatian

Also in top 10 for epilepsy Sweden

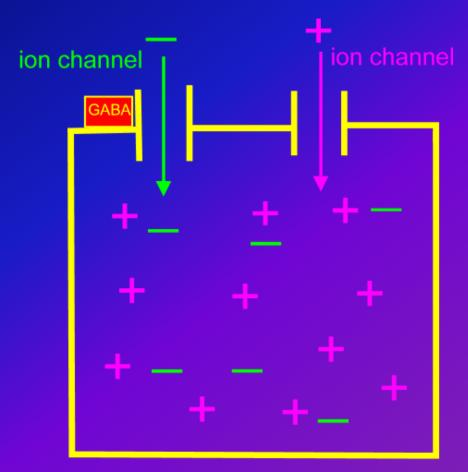
Vizsla 8/1260 (0.6% epileptic dog population)

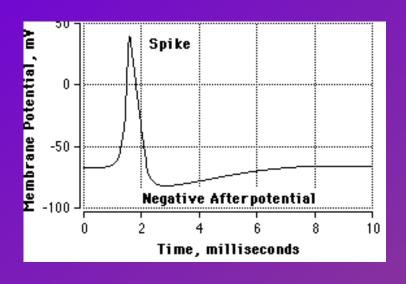
Breed	Number (%)	Breed	Number (%)	Breed	Number (%)	
Alaskan malamute 8 (0.6)		Keeshond	3 (0.2)	Sheepdog (old English)	2 (0.2)	
Australian shepherd dog	1 (0.1)	Labrador (retriever)*†	139 (11.0)	Shih tzu	5 (0.4)	
Basset griffon vendéen	5 (0.4)	Lhasa apso	7 (0.6)	Spaniel (Cavalier King Charles)*	21 (1.7)	
Basset hound	3 (0.2)	Lurcher	10 (0.8)	Spaniel (cocker)*	26 (2.1)	
Beagle	12 (1.0)	Munsterlander	1 (0.1)	Spaniel (Irish water)	1 (0.1)	
Belgian shepherd dog	5 (0.4)	Newfoundland	1 (0.1)	Spaniel (springer)*	29 (2.3)	
Bernese mountain dog	1 (0.1)	Northern Inuit	5 (0.4)	Spinone (Italian)	6 (0.5)	
Bichon frise	5 (0.4)	Pinscher (miniature)	1 (0.1)	Terrier (Airedale)	1 (0.1)	
Bouvier des Flandres	1 (0.1)	Pointer (English)	6 (0.5)	Terrier (border)*	27 (2.1)	
Boxer*	29 (2.3)	Pointer (German)	7 (0.6)	Terrier (Cairn)	4 (0.3)	
Bulldog	8 (0.6)	Pomeranian	1 (0.1)	Terrier (English bull)	1 (0.1)	
Bullmastiff	1 (0.1)	Poodle (miniature/toy)	5 (0.4)	Terrier (fox)	2 (0.2)	
Chihuahua	8 (0.6)	Poodle (standard)	9 (0.7)	Terrier (Jack Russell)*	63 (5.0)	
Chinese crested dog	5 (0.4)	Pug	3 (0.2)	Terrier (Lakeland)	1 (0.1)	
Collie (bearded)	2 (0.2)	Retriever (curly coat)	1 (0.1)	Terrier (miniature bull)	1 (0.1)	
Collie (border)*†	132 (10.5)	Retriever (flat coat)	1 (0.1)	Terrier (Norfolk)	1 (0.1)	
Collie (rough)	2 (0.2)	Retriever (golden)*	58 (4.6)	Terrier (Norwich)	1 (0.1)	
Crossbreed*†	259 (20.5)	Rhodesian Ridgeback	6 (0.5)	Terrier (Patterdale)	5 (0.4)	
Dachshund	18 (1.4)	Rottweiler	8 (0.6)	Terrier (Scottish)	4 (0.3)	
Dalmatian*	19 (1.5)	Saint Bernard	3 (0.2)	Terrier (Staffordshire bull)*†	66 (5.2)	
Doberman	2 (0.2)	Saluki	1 (0.1)	Terrier (Tibetan)	3 (0.2)	
Dogue de Bordeaux	1 (0.1)	Schnauzer (giant)	1 (0.1)	Terrier (West Highland white)	14 (1.1)	
German shepherd dog ^{®†}	82 (6.5)	Schnauzer (miniature)	3 (0.2)	Terrier (Yorkshire)*	39 (3.1)	
German spitz	1 (0.1)	Setter (English)	2 (0.2)	Viszla (Hungarian)	8 (0.6)	
Great dane	2 (0.2)	Setter (Irish)	8 (0.6)	Weimaraner	7 (0.6)	
Greyhound	10 (0.8)	Setter (red)	1 (0.1)	Whippet	5 (0.4)	
Husky (Siberian)	1 (0.1)	Setter (red and white)	1 (0.1)	COLUMN STATE OF THE STATE OF TH		

^{*} Top 14 breeds accounting for more than 75 per cent of the epileptic cohort

[†] Top five breeds accounting for more than 50 per cent of the epileptic cohort

What is idiopathic / inherited epilepsy? Ion channel disorders?





Excitation (more positive charge)
- nerve cell more likely to fire

Copyright Clare Rusbridge 2015

Diagnostic approach

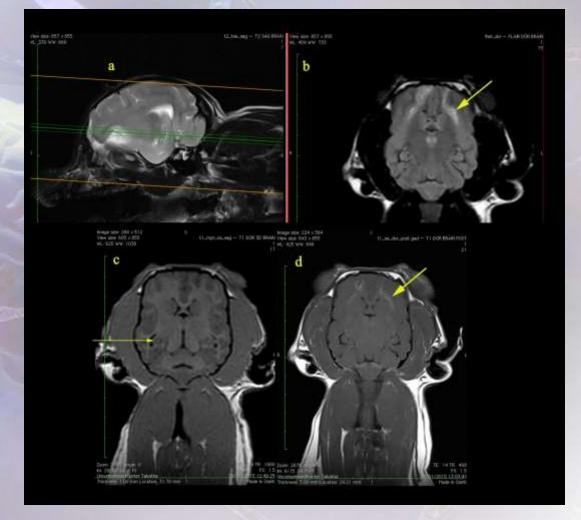
- History
- Clinical and neurological examination
- Rule out "in blood" causes
 - Blood tests +/- urinalysis
- Rule out "brain" causes
 - Repeat neurological examination
 - Diagnostic imaging (CT and MRI)
 - Testing for metabolic disorders
 - DNA testing?
 - EEG?

To MRI or not to MRI

Advantage

- Rules out the "nasties"
- Can help with decision making for treatment
- Disadvantage
 - Expensive
 - Not a specific test for inherited epilepsy
 - For animals with inherited epilepsy does not necessarily help with prognosis or treatment
 - Requires general anaesthetic

Epilepsy specific protocol -demonstrating encephalitis



Copyright Clare Rusbridge 2015

Lecture notes?

http://inpractice.bmj.com/content/3 6/Suppl_1.toc

In Practice

September 2014

Seizures in companion animals







September 2014, Volume 36, Suppl 1

[Author index]



- Foreword
- Pathophysiology
- Diagnosis
- Idiopathic epilepsy
- Neoplasia
- Juveniles

IDIOPATHIC EPILEPSY

Canine idiopathic epilepsy

Clare Rusbridge

An in Practice supplement sponsored by

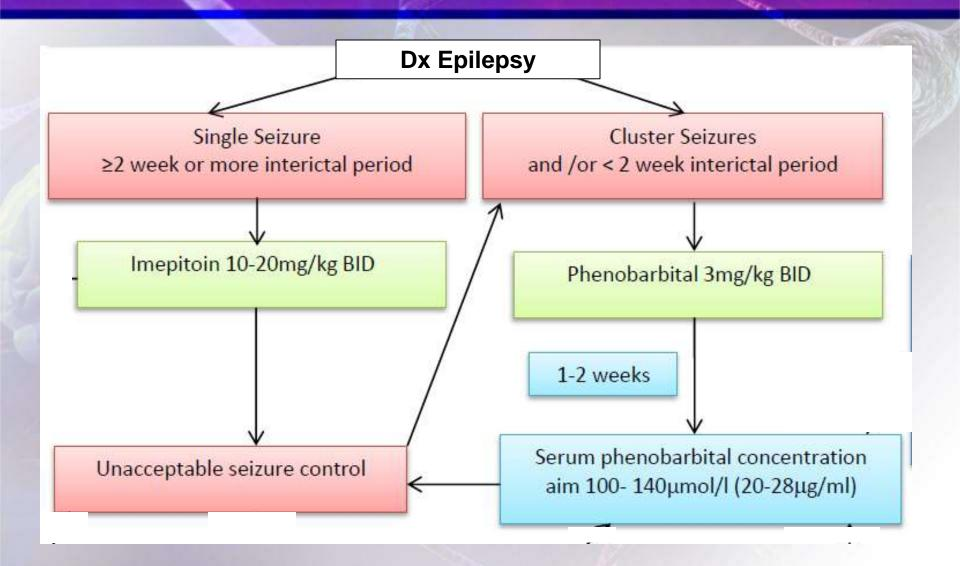


Canine idiopathic epilepsy has an estimated prevalence of 0.62 per cent in primary veterinary practice (Kearsley-Fleet and others 2013) and as such is one of the most common chronic neurological diseases. Descriptions of 'epilepsy of unknown origin... where no symptom characteristic of any other condition has as yet presented' can be found in early veterinary textbooks (Kirk 1922) and although our knowledge is now considerably

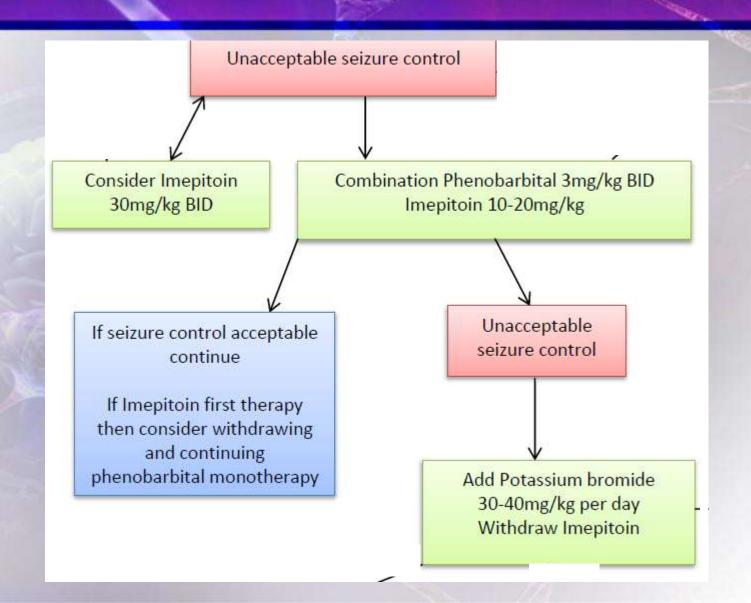
to start treatment in a patient that is at high risk of further seizures, eg, following a cerebral vascular accident.

 Idiopathic epilepsy is defined as epilepsy of unknown cause other than possible

Treatment of Epilepsy



Seizure control unacceptable



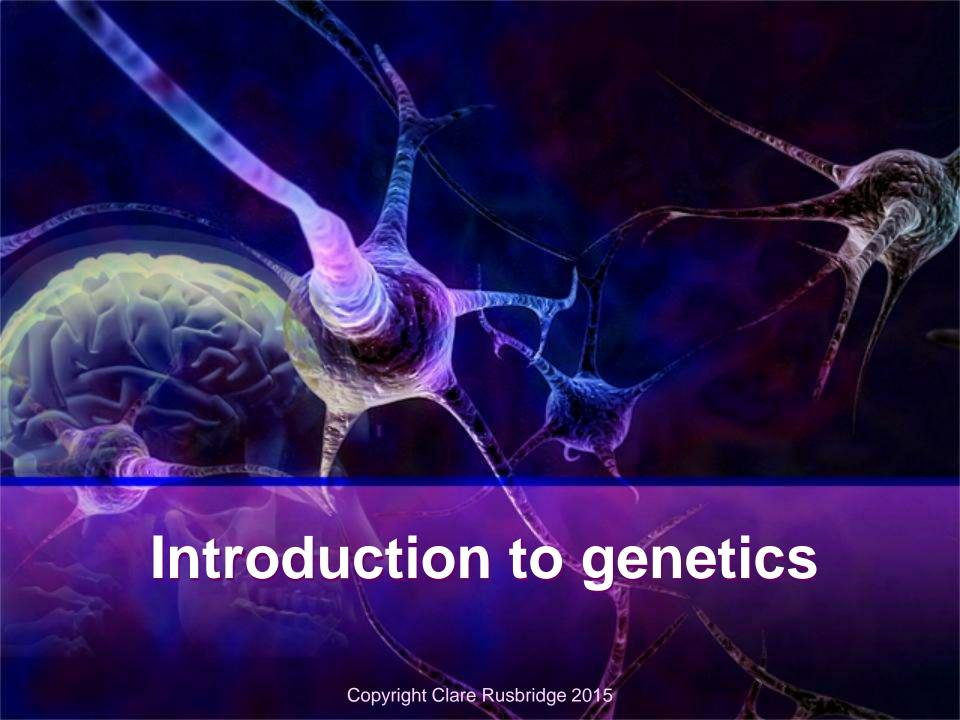
Seizures not controlled?

- Ensure blood concentrations adequate
- Increase current therapy
- Switch to different primary drug combination
- Add or switch to novel antiepileptic drug

Propentofylline Levetiracetam

Topiramate Gabapentin

Zonisamide Pregabalin



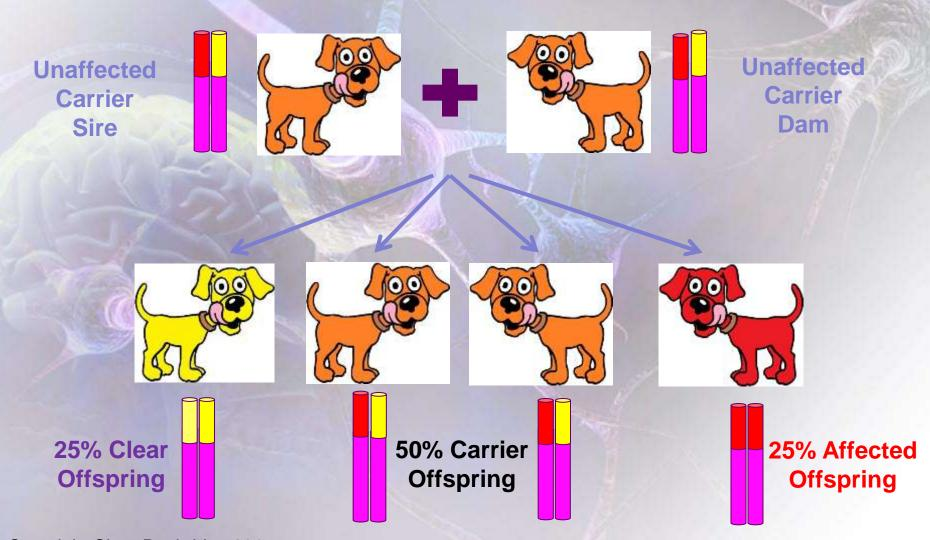
Inherited disease

- Simple (single gene)
 - e.g. urate stone disorder
- Complex
 - e.g. idiopathic epilepsy



- Susceptibility to immune mediated disease
 - e.g. Vizsla inflammatory polymyopathy
- Inherited susceptibility to neoplasia
 - e.g. brain tumour Boxer dogs

Single gene disorder Simple autosomal recessive



Copyright Clare Rusbridge 2015

Commercial DNA test





Avian DNA Tests

Genetic Diseases

- O Dogs
- O Cats
- O Horses
- O Cattle

O Pigs

Coat Colours / Length

Identity / Parentage

Downloads & Order

Order Online

About Us

Contact Us

Crufts 2014

MCR PETSHOW 2013

Genetic Diseases



LABOKLIN has over 15 years experience in animal genetic testing. We provide extensive range of genetic tests covering large number of breeds. We develop our own testing techniques that implements the latest advances in molecular biology to provide reliable, accurate and precise results.





Genetic Diseases in



Horses





Breed wide testing

Case study

"We've come such a long way"

Dachshund lover **Gill Key** explains how owners, breeders, breed clubs, disease researchers and the Kennel Club are working together to help defeat a serious inherited condition, known as Lafora.

den't show or breed, but I've loved ond owned Dachshunds for many years. Unfortunately my first Miniature Wire Haired Dachshund (MWHD), Alfie, succumbed to condition I eventually discovered was called Lafara – an inherited form of late once epilepsy.

Lafora, as I now know, causes myaclonus (jerking), full and partial seizures, panic attacks, blindness and dementia. It develops because the dag and metabolise starch into sugar, and so insoluble starchy platelets build up in the central nervous system, gradually causing it to deterlorate.

Conine Lafora's Disease was first described in 1996 by See Fitzmourice, a veterinary neurologist, but It was another neurologist, Dr Clare Rusbridge who, having diagnosed several cases in related MWHOs in the early 2000s, put two and two together when she read up on Dr Borge Minossian's work at the Sick.

breaking collaboration between human and veterinary medicine. The two UK veterinary neurologists collected more DNA samples and pedigree information from a small group of MWHD breeders, which also proved vital in Dr Minassian's pointabiling research. However, it wasn't until 2005 that he published his conclusions – he had identified a genetic mutation that was causing the symptoms in the dags, and was causing the symptoms in the dags, and for the first time a link between such a mutation and epilepsy was proven.

VITAL RESEARCH

The Dockshunds' DNA samples proved vital in moving the humon research or, and today the Contodian team are locking into a number of promising gene therapies to help ease offected teenagers' symptoms, and, in due course, contre symptoms tee. Lets positively, the Concolions' offer of further penetic screening of LIK MWHO.



not I was harrifled when, in early 2005, a started to have regular firs. My set put ear down to Idiopathic epilepsy (epilepsy furinown cause), but gradually Alf arted to show an odd head-jerking and curious stiff walking gait. I stumbled on short clip of a MWHD jerking, exactly as Alfle, on Dr Rusbridge's website and e dag was described as having Lafora. Howed the film to my set and he agreed

words, it could not distinguish between clear or corrier dogs.

DNA TESTING

Breed clubs have since gathered sufficient funding (over £30,000) from various sources, including the Kennet Club (KC) Charitable Trust, to fund further research, and in summer 2013 Dr Minosalan announced he had thereloped a full

FIND OUT MORE

- The Canine Epilepsy Support Group, call Anne Moriey on 01903 784263 or 785327.
- www.whdc.co.uk/ latest-laforas-news.php – to find out how to get your door tested.
- www.inforadogs.osg for support and advice on coping with an affected dog.
- http://dachahund
 breedcouncil.org.uk for more on Dachahunds.
- www.chelseashope.
 org for more on Human
 Lafora and research.

Gill had no idea at first what was making Alfie so poorly.

One emerging warry is the realisation that a number of carrier dags have been exported over the years, so there is a strong possibility the condition is already present in breeding stock in Australia, Russia and Canada, to name but a few.

Unfortunately same of those pupples will inherit the Lafora gave from both parents, which means their owners could face years of trauma, huge wet bills, and eventually

Complex inheritance

- Polygenic traits
 - genes interact, or add up, to produce one result
- Multifactorial traits
 - Genetic factors
 - Environmental factors
 - Threshold effect
 - Disease occurs when "correct" combination of environment and genetic e.g. diabetes mellitus





Home > Canine > List of Services > Coa

Canine

Chro

Canine Tests by Breed



The ChromaGene™ test will determine which one of the genotypes listed below your Labrador Retriever is:



If your dog is <u>black</u> Possible ChromaGene™ Types are: I, II, III, IV.



If your dog is yellow with a black nose Possible ChromaGene™ Types are: V, VI.



If your dog is <u>chocolate</u>, Possible ChromaGene™ Types are: VIII, IX.



If your dog is yellow with a liver nose Your dog is ChromaGene™ Type VII.

Coat Color Inheritance Chart for the Labrador Retriever

ChromaGene™ Type





















	BBEE	BBEe II	BbEE	BbEe IV	BBee V	Bbee VI	bbee VII	PPEE	bbEe IX
BBEE I	All Black	All Black	All Black	All Black	All Black	All Black	All Black	All Black	All Black
BBEe II	All Black	3/4 Black 1/4 Yellow	All Black	3/4 Black 1/4 Yellow	1/2 Black 1/2 Yellow	½ Black ½ Yellow	1/2 Black 1/2 Yellow	All Black	3/4 Black 1/4 Yellow

Complex inheritance selection for desired conformation











Environmental effect?





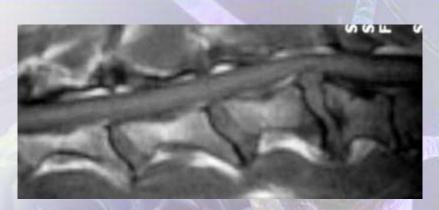


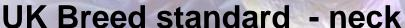


Wobbler's syndrome



Caudal cervical spondylomyelopathy







Dalmatian - Fairly long, nicely arched, light & tapering. Entirely free from throatiness.

Dobermann - Fairly long and lean, carried with considerable nobility; slightly convex and in proportion to shape of dog. Region of nape very muscular.

Great Dane - Neck long, well arched, quite clean and free from loose skin, held well up, well set in shoulders, junction of head and neck well defined.

Inherited susceptibility to immune medicated disease



Facial tumour Tasmanian devil

Inherited susceptibility to immune mediated disease

- Major histocompatibility complex dog leukocyte antigen - DLA
 - recognition of self and non-self
 - highly polymorphic genes (i.e. many variations)
 - advantage survival against infectious diseases
 - females preference for mates with dissimilar MHCs
 - selective inbreeding restriction DLA haplotypes
 - susceptibility to infectious diseases
 - susceptibility to immune mediated conditions

Pug encephalitis



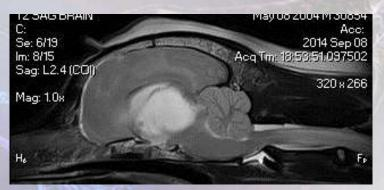


- susceptibility associated DLA region chromosome 12
- female, fawn, < 7y predisposed
- 2 copies = 12.75 x more likely Pug encephalitis
- Breeders advised to avoid breeding dogs with 2 copies gene.

Genetic susceptibility Cancer



Gliomas - Boxer dogs







Genetics of Idiopathic epilepsy

The challenge of finding the genes in a complex disorder

Copyright Clare Rusbridge 2015

Heritability of epilepsy

- Most epileptic dogs do not have epileptic parents and epilepsy can skip generations
 - Autosomal recessive
 - Unaffected dogs may be carriers
- Often high e.g. Irish Wolfhounds = 0.87
 - if one knew what to select for it could be "bred out"
 - Disease may be influenced by other as yet unknown factors
 - More than one gene

theVizslaClub of America,Inc.



Home The Vizsla

About VCA

Membership

Regional Clubs

National Events

Rescue

Welfare

Resources

Gallery

Event Calendar »

Find a regional event near you . . .

Choose state ▼

Latest News »

April 2015
2015 VCA National Event preregistration and Merchandise store
have now closed
NGDC Results are now posted

March 2015 Information on 2015 NFT Decade of the Vizsla-scanned book 2015 VCA National Event Deadlines are close soon

February 2015 Check out updates to Specialty Events





Vizsla Epilepsy Research Project

In March of 1999, the AKC Canine Health Foundation (AKC CHF) awarded a grant of \$57,500.00 to researchers led by Dr Ned Patterson at the University of Minnesota College of Veterinary Medicine to study the molecular genetics of canine epilepsy in Vizslas, English Springers and Beagles. Since then, the project expanded to include Australian Shepherds and Greater Swiss Mountain Dogs. The goal of this study is to identify multiple genetic markers for epilepsy and to develop a screening test to determine normal, carrier and affected status, thus allowing breeders the potential to eliminate epilepsy from breeding stock.

In the fall of 2014, the AKC CHF awarded Dr. Ned Patterson's team at the University of Minnesota an additional \$104,781.00 to identify genetic variants, biomarkers and new therapies. Under the guidance of Dr. Ned Patterson, a collaborative group proposes to evaluate traditional DNA genetic markers, blood biomarkers called microRNAs (miRNAs), and potential new drugs for the emergency treatment of seizures in dogs. This phase of the research will focus on the Vizsla and the Australian Shepherd. The VCA Welfare Foundation is proud to be a Charter Sponsor of this research. Read the grant announcement here.

The success of this research is dependent on collecting good samples from our Vizsla population. Dr. Patterson's team is actively seeking samples from affected (seizing) dogs, related family members (Eg., dam, sire, litter mates) as well as samples from non-affected (controls) dogs who are 8 years and older.

To participate, please visit the Epilepsy Research Initiative page on the University of Minnesota website: http://www.cvm.umn.edu/vbs/faculty/Mickelson/lab/ie/home.html

Here you can download Sample Submission Instructions and complete an online survey for affected dogs. To print the survey, click here.

If you have any questions or need assistance completing the forms or pedigrees, please contact Katie Minor at the Canine and Equine Genetics Lab at the University of Minnesota at minork@umn.edu.

Finding generalised IE genes Work in progress for many breeds

http://www.canine-epilepsy.net/

- 9909 DNA samples (28/1/11)
 - 108 different breeds
 - 1578 affected dogs
- University of Missouri
- University of Minnesota
 - Australian Shepherds, Beagles,
 - English Springer Spaniels
 - Greater Swiss Mountain Dogs, Vizslas



Ned Patterson Minnesota

Canine epilepsy - no easy answers

- ? link between and a few specific genes
 - -CACNB1 Vizsla
 - -CHRNB2 Greater Swiss Mountain Dog
 - -KCNQ3 and LGI1 Beagle
- Not causal
- canine epilepsy due multiple genes

Funded AKC Canine Health Foundation

Genetics of epilepsy is complex

- Different genes influence
 - Tendency for epilepsy
 - Age of onset
 - How bad it is
 - Responsiveness to drugs
- If we understood the genetics
 - We could prevent epilepsy
 - Find better ways of treating it



How do you tackle complex inherited disease in a breed?

- Don't breed from affected dogs
 - But what if first signs are at 5 years plus?
- Find the gene(s) !!!
 - Good phenotyping
 - good controls
 - Accurate diagnostic tests
 - Submit left over blood from diagnostic tests
- Breeders, vets and researchers must work together

Problem - Age of Onset of Epilepsy Irish Wolfhounds



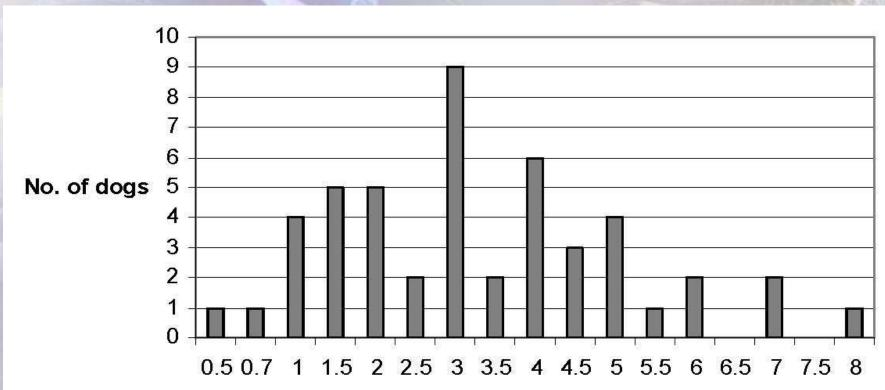
1 in 5!

1st seizure by 3yrs in 82% bitches 4yrs in 83% dogs

Copyright Clare Rusbridge 2015

Age of Onset of Epilepsy Belgian Shepherds

mean 3.3 years (range 0.5 - 8.0 years)



Acta Veterinaria Scandinavica



Age at first seizure

lesearch

Open Access

Prevalence and characteristics of epilepsy in the Belgian shepherd variants Groenendael and Tervueren born in Denmark 1995–2004 Mette Berendt*¹, Christina Hedal Gulløv¹, Stine Louise Krogh Christensen¹, Hulda Gudmundsdottir¹, Hanne Gredal¹, Merete Fredholm² and Lis Alban³

Vizsla

- No significant gender predisposition
 - -males slightly overrepresented (59%)
- median age seizure onset 3y

Complex inherited disorders Avoid Matador breeding (popular sire syndrome)



Avoid Matador breeding (popular sire syndrome)

- Widespread dissemination of dog's genes before long term impact determined
- Avoid overuse of young unproven dogs (< 5y?)
- Scandinavia no more offspring than equivalent to 5% puppies registered for that breed over 5yrs
- UK Kennel Club
 - "if the sire has been health checked and can produce disease free offspring it is better that it be allowed to continue siring rather than unhealthy sires being used"
 - but no individual can have perfect DNA and most dog health issues are caused by recessive genes!
 - Mate Select program??

Thank you for listening!



Any questions?